SNUSDX / S-Network US Disruptor Index

Index fact sheet as of April 30, 2024

SNUSDX Facts

Ticker Price Return: SNUSDX Total Return: SNUSDXT Net Total Return: SNUSDXN

> Index Launch January 05, 2018

Base Value 1,000 on December 22, 2014

Index Calculation Every fifteen (15) seconds

Reconstitution Dates Every 3rd Friday of March, June, September and December

Rebalancing Dates Every 3rd Friday of March, June, September and December

> Index Rules Available at vettafi.com

Portfolio Characteristics


Number of Companies: 120

Company Size by Market Capitalization (millions):

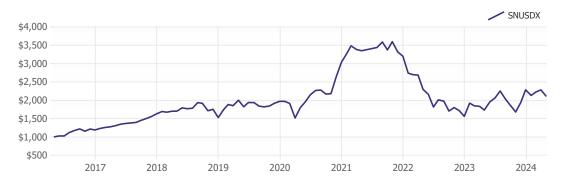
\$2,493
\$1,797
\$9,816
\$40

Performance Data

3 Month:	-1.3%
6 Month:	25.2%
YTD:	-7.9%
1 Year:	21.4%
Annualized 3 Year:	-14.3%
Annualized 5 Year:	1.0%
Annualized 8 Year:	9.7%
Standard Deviation:	27.9%
Sharpe Ratio:	0.42

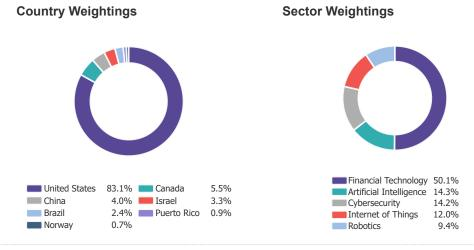


Performance of \$1,000 invested



Top 10 Constituents

Company Name	Sector	Ticker	Index Weight
Alarum Technologies Ltd	Cybersecurity	ALAR	1.7%
Ouster Inc	Artificial Intelligence	OUST	1.5%
Nuvei Corp.	Financial Technology	NVEI	1.2%
Impinj Inc	Internet of Things	PI	1.2%
Lendingtree Inc	Financial Technology	TREE	1.0%
Envestnet Inc	Financial Technology	ENV	1.0%
The Real Brokerage Inc	Financial Technology	REAX	1.0%
Virtu Financial Inc	Financial Technology	VIRT	1.0%
Mitek Systems Inc.	Financial Technology	MITK	1.0%
CS Disco Inc	Artificial Intelligence	LAW	1.0%
		Total:	11.7%



VettaFi, a data, analytics, and thought leadership company, is transforming financial services from an industry to a community — one relationship at a time. In addition to providing interactive online tools and research, VettaFi offers asset managers an array of indexing and digital distribution solutions to innovate and scale their businesses. With billions in assets benchmarked to its indices - and more than 200 customers globally - asset managers look to VettaFi for benchmarks and best-in-class index solutions. VettaFi owns and administers S-Network Global indexes.

It is not possible to invest directly in an index. Index performance does not reflect the deduction of any fees or expenses. VettaFi does not sponsor, endorse, sell, or promote any investment product linked to or based on the S-Network US Disruptor Index. Performance is provided on a total-return basis. Correlation is based on monthly data over the trailing 96 month period. Percentage of positive months, standard deviation, value of \$1,000, and Sharpe ratio comparisons are based on monthly data over the trailing 96 month period. The S-Network US Disruptor Index is the exclusive property of VettaFi, which shall have no liability for any errors or omissions in calculating the Index.



ارد ما م در