

BADIDX Facts

Ticker

Total Return: BADIDX

Index Launch October 29, 2021

Base Value

100 on October 29, 2021

Index Calculation Every fifteen (15) seconds

Rebalancing Dates Quarterly (Mar/Jun/Sept/Dec)

Index Rules
Available at vettafi.com

Portfolio Characteristics

Number of Companies: 53 U.S. Companies: 33 Non-U.S. Companies: 20

Company Size by Market Capitalization (millions):

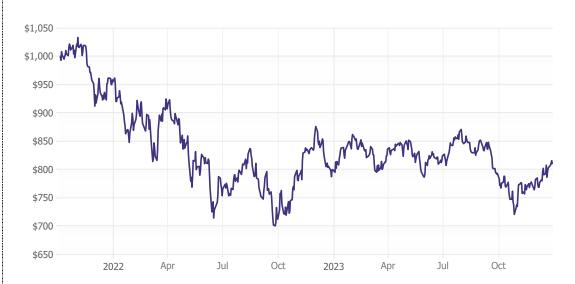
Average: \$71,921 Median: \$16,435 Largest: \$553,370 Smallest: \$322

Annualized Return: -9.03% Annualized Volatility: 21.93% Information Ratio: -0.41 Trailing P/E: 0.53 Forward P/E: 18.85 Price/Book: 3.76 EV/Sales: 3.09 Dividend Yield: 1.18% The EQM BAD Index is designed to track the price movements of a portfolio of U.S. listed companies with exposure to the following B.A.D. market segments: Betting, Alcohol/Cannabis, and Drugs (Pharmaceuticals and Biotechnology). B.A.D. companies reside in defensive, "shunned", and underinvested segments of the market providing diversification benefits, economic resilience, and competitive risk-adjusted returns.

The Case for B.A.D. Investing

- 1. Betting Casinos, gaming, and online gaming operations.
- 2. Alcohol/Cannabis Alcoholic beverage manufacturing and distribution and/or cannabis cultivation and sales
- 3. Drugs Pharmaceutical and biotechnology product development and manufacturing.

Performance of \$1,000 invested



Performance Data

	3 Month	6 Month	YID	1 Year
Total Return	2.1%	-1.8%	1.2%	1.2%

The Case for B.A.D. Investing



Index fact sheet as of December 29, 2023



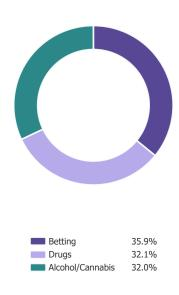
Top 10 Constituents

Company Name	Index Weight
ANHEUSER-BUSCH INBEV N.V./S.A.	3.17%
AMBEV S.A.	3.01%
MOLSON COORS BEVERAGE COMPANY	2.69%
COMPANIA CERVECERIAS UNIDAS S.A.	2.59%
CONSTELLATION BRANDS, INC.	2.57%
BOSTON BEER CO INC	2.56%
DIAGEO PLC	2.54%
MGP INGREDIENTS INC.	2.49%
BROWN-FORMAN CORP.	2.47%
CRONOS GROUP INC	2.36%
TOTAL	26.46%

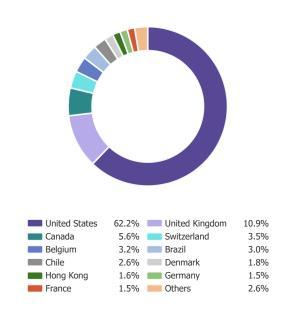
Market Capitalization



Market Segments



Country Weightings



About VettaFi

VettaFi, a data, analytics, and thought leadership company, is transforming financial services from an industry to a community one relationship at a time. In addition to providing interactive online tools and research, VettaFi offers asset managers an array of indexing and digital distribution solutions to innovate and scale their businesses. With billions in assets benchmarked to its indices and more than 200 customers globally asset managers look to VettaFi for benchmarks and best-in-class index solutions. VetttaFi owns and administers the EQM Index Series.

It is not possible to invest directly in an index. Index performance does not reflect the deduction of any fees or expenses. VettaFi does not sponsor, endorse, sell, or promote any investment product linked to or based on the EQM BAD Index. Performance is provided on a total-return basis. Historical performance illustrations in the indices may be based on a back-test calculation. Past performance of an index is not a guarantee of future results. The EQM BAD Index is the exclusive property of VettaFi, which shall have no liability for any errors or omissions in calculating the Index.