#### **SNGTINF / S-Network Global IT Infrastructure Index**

Index fact sheet as of April 30, 2024

#### SNGTINF Facts

Ticker Price Return: SNGTINF Total Return: SNGTINFT Net Total Return: SNGTINFN

> Index Launch November 02, 2020

**Base Value** 1,000 on December 17, 1999

Index Calculation Every fifteen (15) seconds

Reconstitution Dates Every 3rd Friday of June and December

Rebalancing Dates Every 3rd Friday of March, June, September and December

> Index Rules Available at vettafi.com

### Portfolio Characteristics

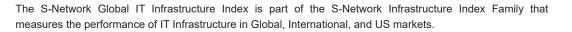
Number of Companies: 82

Company Size by Market Capitalization (millions):

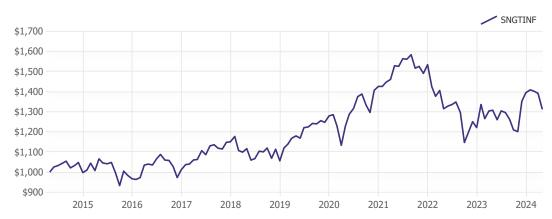
Average:	\$25,017
Median:	\$10,625
Largest:	\$194,848
Smallest:	\$434

## Performance Data

3 Month:	-6.9%
6 Month:	9.2%
YTD:	-5.9%
1 Year:	0.3%
Annualized 3 Year:	-5.0%
Annualized 5 Year:	2.1%
Annualized 10 Year:	2.7%
Standard Deviation: Sharpe Ratio:	13.0% 0.23
	0.20

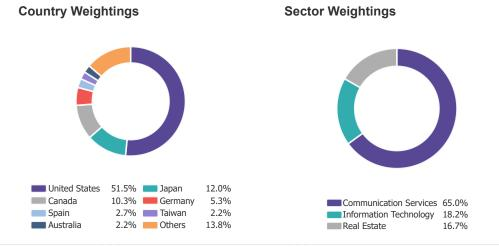


# Performance of \$1,000 invested



# **Top 10 Constituents**

Company Name	Sector	Ticker	Index Weight
Verizon Communications Inc.	Communication Services	VZ	8.7%
AT&T Inc	Communication Services	Т	8.0%
Shopify Inc	Information Technology	SHOP	5.6%
American Tower Corporation	Real Estate	AMT	5.3%
T-Mobile US Inc	Communication Services	TMUS	5.2%
Deutsche Telekom AG	Communication Services	DTE GR	4.9%
Equinix Inc.	Real Estate	EQIX	4.5%
Nippon Telegraph & Telephone Corp.	Communication Services	9432 JP	3.7%
Softbank Group Corp.	Communication Services	9984 JP	3.2%
Snowflake Inc	Information Technology	SNOW	3.1%
		Total:	52.2%



VettaFi, a data, analytics, and thought leadership company, is transforming financial services from an industry to a community — one relationship at a time. In addition to providing interactive online tools and research, VettaFi offers asset managers an array of indexing and digital distribution solutions to innovate and scale their businesses. With billions in assets benchmarked to its indices – and more than 200 customers globally – asset managers look to VettaFi for benchmarks and best-in-class index solutions. VettaFi owns and administers S-Network Global indexes.

It is not possible to invest directly in an index. Index performance does not reflect the deduction of any fees or expenses. VettaFi does not sponsor, endorse, sell, or promote any investment product linked to or based on the S-Network Global IT Infrastructure Index. Performance is provided on a total-return basis. Correlation is based on monthly data over the trailing 120 month period. Percentage of positive months, standard deviation, value of \$1,000, and Sharpe ratio comparisons are based on monthly data over the trailing 120 month period. The S-Network Global IT Infrastructure Index is the exclusive property of VettaFi, which shall have no liability for any errors or omissions in calculating the Index.

**VettaFi**