JGI / S-Network Global Water Index

Index fact sheet as of April 30, 2024

JGI Facts

Ticker Price Return: JGI Total Return: JGIRR Net Total Return: JGITR

> Index Launch September 15, 2008

Base Value 2,000 on June 24, 2002

Index Calculation Every fifteen (15) seconds

Rebalancing Dates On third Friday of last month of the calendar guarter

> Index Rules Available at vettafi.com

Portfolio Characteristics

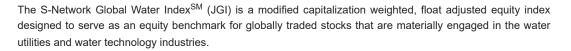
Number of Companies: 60

Company Size by Market Capitalization (millions):

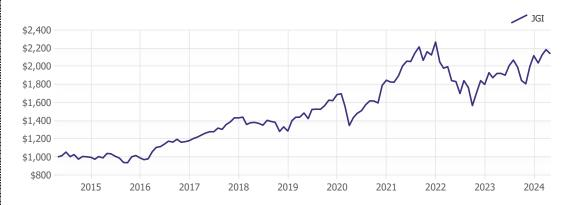
Average:	\$6,441
Median:	\$2,511
Largest:	\$64,484
Smallest:	\$26

Performance Data

3 Month:	5.0%
6 Month:	18.3%
YTD:	1.0%
1 Year:	11.2%
Annualized 3 Year:	2.2%
Annualized 5 Year:	7.6%
Annualized 10 Year:	7.9%
Standard Deviation:	15.3%
Sharpe Ratio:	0.54

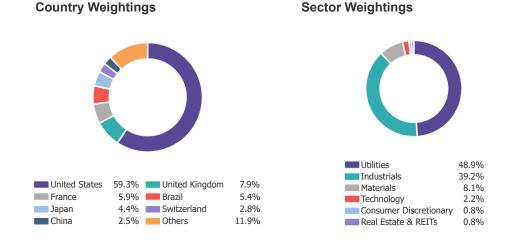


Performance of \$1,000 invested



Top 10 Constituents

Company Name	Sector	Ticker	Index Weight
Ecolab Inc.	Materials	ECL	7.5%
American Water Works Company Inc.	Utilities	AWK	6.2%
Veolia Environnement S.A.	Utilities	VIE FP	5.9%
Xylem Inc.	Industrials	XYL	4.9%
Essential Utilities Inc	Utilities	WTRG	3.4%
Veralto Corp.	Industrials	VLTO	3.4%
United Utilities Group PLC	Utilities	UU/ LN	3.0%
Geberit AG	Industrials	GEBN SW	2.8%
Severn Trent PLC	Utilities	SVT LN	2.7%
Idex Corporation	Industrials	IEX	2.6%
		Total:	42.4%



VettaFi, a data, analytics, and thought leadership company, is transforming financial services from an industry to a community — one relationship at a time. In addition to providing interactive online tools and research, VettaFi offers asset managers an array of indexing and digital distribution solutions to innovate and scale their businesses. With billions in assets benchmarked to its indices – and more than 200 customers globally – asset managers look to VettaFi for benchmarks and best-in-class index solutions. VettaFi owns and administers S-Network Global indexes.

It is not possible to invest directly in an index. Index performance does not reflect the deduction of any fees or expenses. VettaFi does not sponsor, endorse, sell, or promote any investment product linked to or based on the S-Network Global Water Index. Performance is provided on a total-return basis. Correlation is based on monthly data over the trailing 120 month period. Percentage of positive months, standard deviation, value of \$1,000, and Sharpe ratio comparisons are based on monthly data over the trailing 120 month period. The S-Network Global Water Index is the exclusive property of VettaFi, which shall have no liability for any errors or omissions in calculating the Index.

VettaFi