SNMCRO / S-Network US Equity Micro-Cap Index

Index fact sheet as of April 30, 2024

SNMCRO Facts

Ticker Price Return: SNMCRO Total Return: SNMCROT Net Total Return: SNMCRON

> Index Launch August 01, 2017

Base Value 1,000 on December 16, 2011

Index Calculation Every fifteen (15) seconds

Reconstitution Dates Every 3rd Friday of June and December

Rebalancing Dates Every 3rd Friday of March, June, September and December

> Index Rules Available at vettafi.com

Portfolio Characteristics

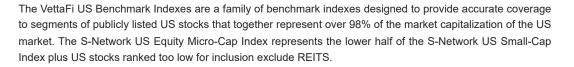
Number of Companies: 1,716

Company Size by Market Capitalization (millions):

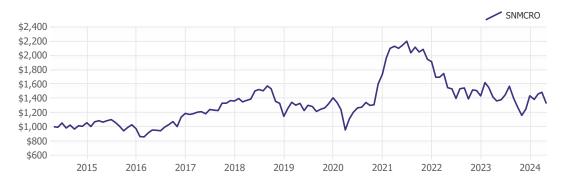
Average:	\$181
Median:	\$105
Largest:	\$2,885
Smallest:	\$0

Performance Data

3 Month:	-4.2%
6 Month:	14.2%
YTD:	-7.6%
1 Year:	-2.7%
Annualized 3 Year:	-14.2%
Annualized 5 Year:	0.0%
Annualized 10 Year:	2.8%
Standard Deviation:	23.5%
Sharpe Ratio:	0.21

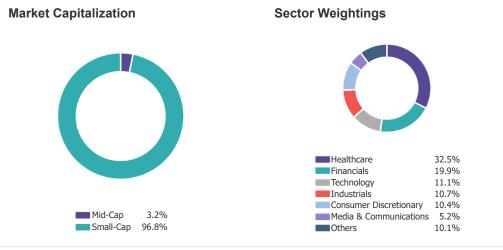


Performance of \$1,000 invested



Top 10 Constituents

Company Name	Sector	Ticker	Index Weight
Phunware Inc	Technology	PHUN	1.1%
EchoStar Corp.	Media & Communications	SATS	0.8%
Janux Therapeutics Inc	Healthcare	JANX	0.8%
Vroom Inc	Consumer Discretionary	VRM	0.6%
Edgio Inc	Technology	EGIO	0.5%
Comscore Inc.	Media & Communications	SCOR	0.5%
Edgewise Therapeutics Inc.	Healthcare	EWTX	0.5%
SoundHound AI Inc	Technology	SOUN	0.4%
Spyre Therapeutics Inc	Healthcare	SYRE	0.4%
4D Molecular Therapeutics Inc	Healthcare	FDMT	0.4%
		Total:	6.0%



VettaFi, a data, analytics, and thought leadership company, is transforming financial services from an industry to a community — one relationship at a time. In addition to providing interactive online tools and research, VettaFi offers asset managers an array of indexing and digital distribution solutions to innovate and scale their businesses. With billions in assets benchmarked to its indices - and more than 200 customers globally - asset managers look to VettaFi for benchmarks and best-in-class index solutions. VettaFi owns and administers S-Network Global indexes.

It is not possible to invest directly in an index. Index performance does not reflect the deduction of any fees or expenses. VettaFi does not sponsor, endorse, sell, or promote any investment product linked to or based on the S-Network US Equity Micro-Cap Index. Performance is provided on a total-return basis. Correlation is based on monthly data over the trailing 120 month period. Percentage of positive months, standard deviation, value of \$1,000, and Sharpe ratio comparisons are based on monthly data over the trailing 120 month period. The S-Network US Equity Micro-Cap Index is the exclusive property of VettaFi, which shall have no liability for any errors or omissions in calculating the Index.

